Astute Dynamic Fund

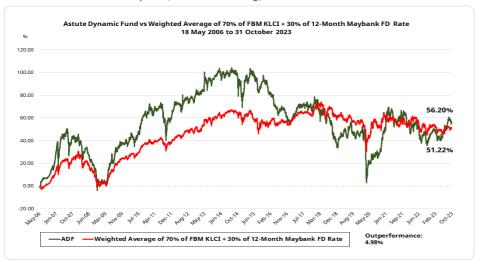
October 2023

OBJECTIVE

To seek capital appreciation by investing in equity and equity-related securities.

FUND PERFORMANCE BREAKDOWN

Performance chart since inception (Source: Bloomberg)



Cumulative Performance (%)	YTD	1 Month	3 Months	6 Months	1 Year	3 Year	5 Year	Since Inception
Fund	+6.20	-1.18	+3.64	+10.95	+11.87	+19.44	+9.30	+56.20
Benchmark	-1.78	+0.96	-0.61	+1.74	+0.04	+1.21	-7.14	+51.22

Calendar Year Performance (%)	Dynamic Fund	Benchmark*
YTD 2023 @ 31.10.2023	+6.20	-1.78
2022	-6.06	-2.44
2021	+3.33	-1.93
2020	+2.58	+2.76
2019	+9.82	-3.27
Since inception (18.05.2006)	+56.20	+51.22

HISTORICAL DISTRIBUTIONS		
Distribution (ex-date)	Distribution / Unit	Unit Split
09.06.2018	1.5 sen	Nil
11.06.2016	1.5 sen	Nil
12.04.2014	1.7 sen	Nil
11.05.2013	1.6 sen	Nil
09.06.2012	1.5 sen	Nil

SPECIFIC RISKS

Market Risk, Particular Stock Risk, Warrant Risk, Negative Return Risk, Currency Risk, Country Risk, Derivative Risk.

FUND FACTS

Launch Date Category / Type
18 May 2006 Equity / Growth

FEES & CHARGES

Sales Charge

Up to 5.2632% of NAV/unit

Management Fee

1.50% p.a of NAV

Trustee

Maybank Trustees Berhad

Trustee Fee

0.05% p.a of NAV

TRANSACTION DETAILS

Min Initial Investment

Cash = RM 1,000

Min Additional Investment

Cash = RM 100

FUND NAV	NAV	Date
High	0.1814 Sen	15.09.2023
Low	0.1580 Sen	16.05.2023

BENCHMARK *

70% of FBM KLCI + 30% Maybank 1-year fixed deposit rate

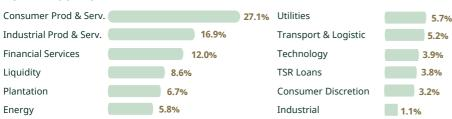
FUND VOLATILITY

NAV PER UNIT RM 0.1763 **FUND SIZE** RM 907,502.13

BLOOMBERG APDYNAM MK EQUITY 3-year
Fund Volatility

13,21
Lipper Analytics
10 OCT 23

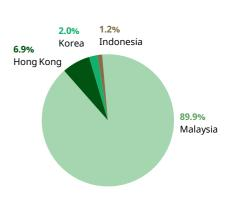
FUND ALLOCATION



TOP 5 HOLDINGS

Holdings	Sector	%
Hume Cement - LA	Industrial Product & Services	12.42
UMW Holdings	Consumer Product & Services	8.44
MSM Malaysia	Consumer Product & Services	7.88
United Plantations	Plantation	6.70
ELK-Desa	Financial Services	6.02

COUNTRY ALLOCATION



Disclosure Statements: Based on the Fund's portfolio returns as at 10 October 2023, the Volatility Factor (VF) for this Fund is 13.21 and is classified as 'High' (source: Lipper). 'High' includes funds with VF that are above 11.34 but not more than 14.875. The VF means there is a possibility for the Fund in generating an upside return or downside return around this VF. The Volatility Class (VC) is assigned by Lipper based on quintile ranks of VF for qualified funds. VF is subject to monthly revision and VC will be revised every six months. The Fund's portfolio may have changed since this date and there is no guarantee that the Fund will continue to have the same VF or VC in the future. Presently, only funds launched in the market for at least 36 months will display the VF and its VC. A copy of the Master Prospectus dated 17 August 2023 and the Product Highlights Sheet ("PHS") have been registered and lodged with the SC. A PHS highlighting the key features and risks of the Fund is available and investors have the right to request for a PHS. Investors are advised to obtain, read and understand the Prospectus and the PHS before investing and to consider the fees and charges involved. The Prospectus dated the PHS can be obtained from our office, our authorised distributors, consultants or representatives. Any issue of units to which the Prospectus relates will only be made on receipt of a Master Account Application Form referred to and accompanying with a copy of the Prospectus.

Warning Statements: This fact sheet has not been reviewed by the Securities Commission Malaysia ("SC"), Federation of Investment Managers Malaysia ("FIMM") and Employees Provident Fund ("EPF"). The SC, FIMM and EPF are not responsible for the contents herein and do not make any representation on the accuracy or completeness of this fact sheet, either in whole or in part. Where unit trust loan financing is available, you are advised to read and understand the contents of the unit trust loan financing risk disclosure statement before deciding to borrow to purchase units. The price of units and distributions payable, if any, may go down as well as up. Where a unit split/distribution is declared, you are advised that following the issue of additional units/distribution, the net asset value per unit will be reduced from pre-unit split NAV/cum-distribution NAV to post-unit split NAV/ex-distribution NAV. Where a unit split is declared, the value of your investment in Malaysian Ringgit will remain unchanged after the distribution of the additional units. The past performance of the Fund should not be taken as an indicative of its future performance.